The most advanced vinyl Superior quality Beauty and performance Reliability Energy efficiency







## Features



The Newcastle Patio DoorSeries,

is Sunview's pride and joy the highest value, the best performance and with numerous sought-after upgrades standard, including welded sash, and whisper quiet rollers. Beautifully appointed in every component, offering performance and reliability. Step back and look at the fine details, the highest quality accessories and colour options. It's the execution of a uncompromising vision in state-of-the art vinyl, unmatched anywhere for durability.

We are proud of the **Newcastle Patio Door**, and we know you will be too, as you step into the new environment it so capably provides.

#### **Standard Features**

- Elegant heavy-duty screen
- Pocket covers on interior, exterior jambs and sill
- Triple point stainless steel locking system
- Whisper quiet rollers
- Assembled (specify handing)

#### Frame & Panel

- Multi-chamber frame and sill
- All vinyl 47/8", 61/8" and 67/8" frame and sill
- Welded 45° frame and sash
- 2"x 5" vinyl steel reinforced welded sash
- Double weather strip on meeting rails



Precision Adjustable Rollers are whisper quiet, high quality, and installed in the active panel.



Enhancing the outstanding thermal efficiency is the 1" high-performance glazing found in Low-E glass and Edgetech Super Spacer® technology.

Super Spacer®





#### Standard Elegant Hardware

A unique handle set with integrated keylocks. Available in Satin Nickel, Polished Brass or Oil Bronze.



Multi-point Lock. A heavy-duty stainless steel system providing three locking points on the door frame, comes as standard hardware.

### **Newcastle Patio Door Series**

# Hardware & Glass Options



Two Position Kick Locks mount on the bottom of the operating door. Used as secondary lock with door in the closed position. Available in white, beige or brown.



Guardian Locks mount on the top of the operating door; security bolt locks into the frame. Available in white, beige or brown.

#### Optional Frame & Sash

- 41/2" sill plate
- Brick mold
- Stainless steel hardware kit

## Optional Decorative Grills

Internal grills are available in a wide range of design styles with colours that include Flat Grills in Twotone, White, Brass and Pewter; Georgian Grills in White, and Pencil Grills in White, Brass and Pewter.

#### **Optional Decorative Glass, Inserts and Screens**



Venice (wrought iron)





Spectrum (decorative bevels)

Retractable Screen

### **Optional Internal Mini-Blinds**

- Fingertip operation
- No external cords
- No dusting
- Low-E glass
- Only available for 71 ½ x 79 ½ doors

From maximum visibility to complete privacy at the tip of a finger. Slide the lever to raise, lower or tilt the mini-blinds which are sealed between the insulated glass unit ensuring complete maintenance-free operation.



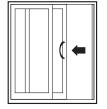
## **Optional Exterior Colours**

Sunview Patio Doors boast a wide range of colour options that feature a finish which is U.V. stable, has a superior adhesion process and is impact resistant.

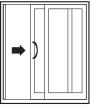
#### www.northshield.ca

## Specifications

#### Dimensions Door/Panel Configurations and Finished Sizes

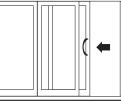


OX-Slide left

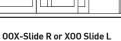


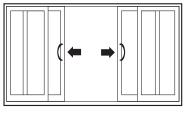
XO-Slide Right

2 Panels



OXO-Slide R to L or OZO-Slide L to R





OXXO-Slide R and Slide L from Centre

#### 4 Panels

Finished Sizes	Finished Sizes	Finished Sizes
591/2 W x 791/2 H or 951/2 H	901/4 W x 791/2 H or 951/2 H	117 <sub>3/8</sub> W x 79 <sub>1/2</sub> H or 95 <sub>1/2</sub> H
71 <sub>1/2</sub> W x 79 <sub>1/2</sub> H or 95 <sub>1/2</sub> H	108 <sub>1/4</sub> W x 79 <sub>1/2</sub> H or 95 <sub>1/2</sub> H	141 <sub>3/8</sub> W x 79 <sub>1/2</sub> H or 95 <sub>1/2</sub> H
95 <sub>1/2</sub> W x 79 <sub>1/2</sub> H or 95 <sub>1/2</sub> H	144 <sub>1/4</sub> W x 79 <sub>1/2</sub> H or 95 <sub>1/2</sub> H	189 <sub>3/8</sub> W x 79 <sub>1/2</sub> H or 95 <sub>1/2</sub> H
Screen Sizes	Screen Sizes	Screen Sizes
29 <sub>1/2</sub> W x 76 <sub>5/8</sub> H	29 <sub>1/2</sub> W x 76 <sub>5/8</sub> H	29 <sub>1/2</sub> W x 76 <sub>5/8</sub> H
35 <sub>1/2</sub> W x 76 <sub>5/8</sub> H	35 <sub>1/2</sub> W x 76 <sub>5/8</sub> H	35 <sub>1/2</sub> W x 76 <sub>5/8</sub> H
471/2 W x 765/8 H	471/2 W x 765/8 H	471/2 W x 765/8 H
Glass Sizes	Glass Sizes	Glass Sizes
22 W x 67 <sub>1/2</sub> H	22 W x 67 <sub>1/2</sub> H	22 W x 67 <sub>1/2</sub> H
28 W x 671/2 H	28 W x 671/2 H	28 W x 671/2 H
40 W x 67 <sub>1/2</sub> H	40 W x 67 <sub>1/2</sub> H	40 W x 67 <sub>1/2</sub> H
	591/2 W x 791/2 H or 951/2 H 711/2 W x 791/2 H or 951/2 H 951/2 W x 791/2 H or 951/2 H Screen Sizes 291/2 W x 765/8 H 351/2 W x 765/8 H Glass Sizes 22 W x 671/2 H 28 W x 671/2 H	591/2 W x 791/2 H or 951/2 H 901/4 W x 791/2 H or 951/2 H   711/2 W x 791/2 H or 951/2 H 1081/4 W x 791/2 H or 951/2 H   951/2 W x 791/2 H or 951/2 H 1441/4 W x 791/2 H or 951/2 H   951/2 W x 791/2 H or 951/2 H 1441/4 W x 791/2 H or 951/2 H   Screen Sizes Screen Sizes   291/2 W x 765/8 H 291/2 W x 765/8 H   351/2 W x 765/8 H 351/2 W x 765/8 H   471/2 W x 765/8 H 471/2 W x 765/8 H   Glass Sizes Glass Sizes   22 W x 671/2 H 22 W x 671/2 H   28 W x 671/2 H 28 W x 671/2 H

**3 Panels** 

#### Performance Newcastle Patio Door Series meets NAFS/Class R-PG50-Type SD

Standard	Air Tightness	Water Tightness	Structural Load	
AAMA/WDMA/CSA 101/1.S.2/A440-08	75 Pa-0.5 L/s.m2	360 Pa (7.5 psf)	3600 Pa (75.19 psf)	AA
	Passed	Passed	Passed	MA



#### www.northshield.ca